

CAMBRIDGE English			
Centre Number		Candidate Number	
		OVERS ening	
There are 25 que	estions.		
You have 25 min	utes.		
You will need a p	en or pencil.		
My name is:			
Copyright © 2024 Cambridg	e University Press & Asse	ssment	

Part 1 - 5 questions -

Listen and draw lines. There is one example.



Jane

Paul

Mary

Part 2 - 5 questions -

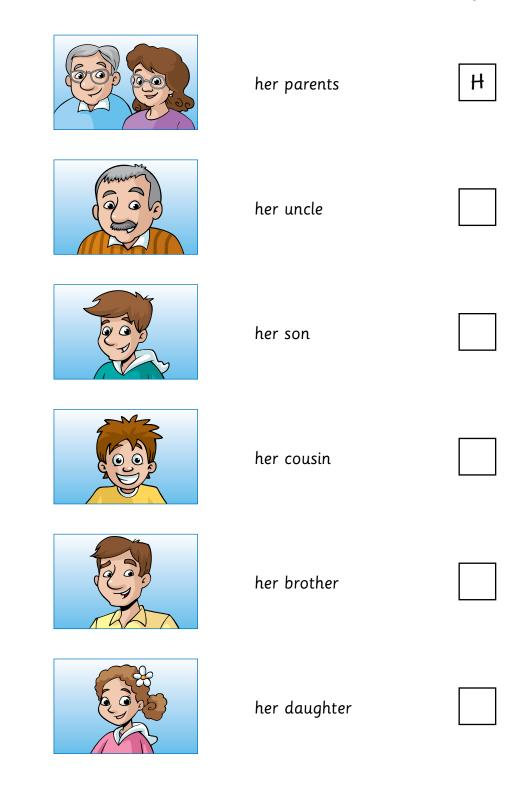
	Going to	the zoo
	Going to zoo today by:	train
1	Name of zoo:	Jungle
2	Number of different kinds of animals:	
3	Can give food to:	
4	Animal food in store next to:	
5	Food on train:	and lemonade

Listen and write. There is one example.

Part 3 - 5 questions -

Mrs Castle is telling Sally about the people in her family and about their different hobbies. Which is each person's favourite hobby?

Listen and write a letter in each box. There is one example.





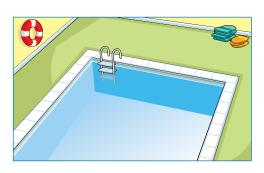


A






С




D








F





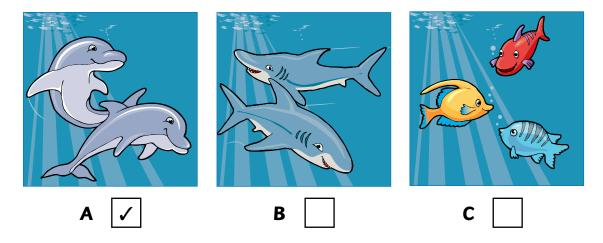


н

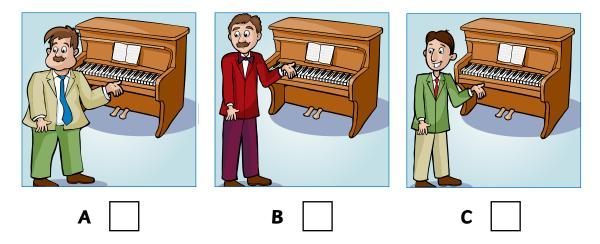
Part 4 - 5 questions -

Listen and tick (\checkmark) the box. There is one example.

What is the DVD about?



1 Who is Vicky's piano teacher?




2 What clothes does Nick want to wear at school today?








3 Where did Peter find the shell?



4 What is Daisy doing now?




5 What sport did Anna get a cup for?



A




В



Part 5 - 5 questions -

Listen and colour and write. There is one example.



Blank page

A1 Movers Listening

Marking key

- () = Acceptable extra words are placed in brackets
- A single slash is placed between acceptable alternative words within an answer

Part 1 5 marks

Lines should be drawn between:

- 1 Nick boy carrying birthday cake, not walking carefully
- 2 Ben boy sitting on mat, playing with toy truck
- 3 Paul man carrying sandwiches
- 4 Mary woman cleaning table
- 5 Jane woman climbing tree, putting lamps on it

Part 2 5 marks

- 1 H-I-L-L
- 2 89/eighty-nine
- 3 parrot(s)
- 4 café
- 5 burger(s)/hamburger(s)

Part 3 5 marks

Her uncle	G
Her son	F
Her cousin	D
Her brother	В
Her daughter	А

Part 4 5 marks

- 1 B
- 2 C
- 3 A
- 4 B
- 5 C

Part 5 5 marks

- 1 Colour rock on ground blue
- 2 Colour cloud with sun behind it pink
- 3 Colour leaf at top of tree red
- 4 Write 'WINDY' on kite
- 5 Colour boy's sweater brown

A1 Movers Listening

A1 Movers Listening

Tapescript

		Fch	You mean the man with the sandwiches?
R = rubric Fch = Female child		Μ	Yes. He's called Paul.
F = Female adult Mch = Male child		Fch	He's got lots.
M =	= Male adult	Μ	Yes. People get hungry at parties.
			PAUSE 00'05"
		R	Four
2	Hello. This is the Cambridge English Movers Listening sample test.	Μ	And is that your friend's mum?
MUSIC		Fch	The woman who's cleaning the table?
	Look at Part 1.	Μ	Yes.
	Now look at the picture.	Fch	That's right. Her name's Mary.
	Listen and look.	Μ	That table's very dirty.
	There is one example.	Fch	Yes. That's because it's always outside.
	PAUSE 00'03"		PAUSE OO'O5"
ch	Look, Grandpa. My friend's family are in the	R	Five
garder		Μ	Look at that woman!
M	What's your friend's name?	Fch	Where?
ch	It's Sally. Can you see her? She's got glasses.	Μ	She's putting something in the tree.
M	Is she opening a present?	Fch	Oh, that's Aunt Jane. She's putting some lamps
ch	That's right. It's her birthday today.		there for this evening.
	PAUSE 00'03"	Μ	What a nice party!
ł	Can you see the line? This is an example.		PAUSE 00'05"
	Now you listen and draw lines.	R	Now listen to Part 1 again.
	PAUSE OO'O3"		PAUSE OO'O3"
REPEA	T FROM HERE]	[REPE	AT PART 1 WITH ONLY 00'03" PAUSES]
ł	One		That is the end of Part 1.
N	That boy's carrying the birthday cake. It's very		PAUSE OO'O5"
oig.			Part 2.
ch	That's Nick.		Listen and look.
M	He's not walking very carefully with it.		There is one example.
ch	l know. Oh dear!	PAUSE	00'03"
	PAUSE OO'O5"	F	Come quickly, children. The train's waiting to take us to the zoo.
8	Тwo	Mch	Great, Mrs White. It's exciting going to the zoo.
M	Is that boy your friend's brother?	F	Yes. And I love going by train.
ch	Which boy?	Mch	Me too.
M	He's sitting on the mat.	Men	PAUSE 00'03"
ch	Oh, yes. And he's playing with a toy truck.	R	
M	That's right.	ĸ	Can you see the answer?
ch	That boy's name's Ben. He's Sally's cousin.		Now you listen and write.
	PAUSE OO'O5"		
2	Three	-	AT FROM HERE]
Ν	I know that man. Look at his hat.	R	One

Mch	Is the zoo called 'Jungle' something?	R
F	That's right. It's Jungle Hill.	
Mch	Jungle what?	PAUSE O
F	Hill. That's H-I-double L.	Fch
Mch	OK.	F
PAUSE	00'08"	1
R	Тwo	
Mch zoo?	Are there hundreds of different animals at the	PAUSE O
F	Not so many. It says in this book there are 89 different kinds of animals.	R
Mch	89?	PAUSE O
F	Yes. And they all have to have food every day.	
PAUSE	00'08"	Fch
R	Three	F
Mch	Are there tigers?	-
F	Yes.	
Mch	Can we give food to them?	Fch
F	No, we can't. But we can give food to the parrots.	PAUSE O
Mch	Great. I love parrots. They're very funny.	F
PAUSE	00'08"	Fch
		F
R	Four	E.
R Mch	Four Where can we buy food for them?	r.
		Fch
Mch	Where can we buy food for them?	-
Mch F	Where can we buy food for them? At the zoo store.	Fch
Mch F Mch	Where can we buy food for them? At the zoo store. Where's that?	Fch PAUSE O
Mch F Mch F Mch	Where can we buy food for them? At the zoo store. Where's that? Next to the café.	Fch PAUSE O
Mch F Mch F Mch	Where can we buy food for them? At the zoo store. Where's that? Next to the café. Next to the café? OK. I'd like to go and do that.	Fch PAUSE O
Mch F Mch F Mch PAUSE	Where can we buy food for them? At the zoo store. Where's that? Next to the café. Next to the café? OK. I'd like to go and do that. 00'08 "	Fch PAUSE Of F
Mch F Mch F Mch PAUSE R	Where can we buy food for them? At the zoo store. Where's that? Next to the café. Next to the café? OK. I'd like to go and do that. OO'O8" Five	Fch PAUSE Of F Fch F
Mch F Mch F Mch PAUSE R Mch	Where can we buy food for them? At the zoo store. Where's that? Next to the café. Next to the café? OK. I'd like to go and do that. OO'08" Five Can we eat at the zoo?	Fch PAUSE OF F Fch F PAUSE OF
Mch F Mch F Mch PAUSE R Mch F	Where can we buy food for them? At the zoo store. Where's that? Next to the café. Next to the café? OK. I'd like to go and do that. OO'08" Five Can we eat at the zoo? You've got your lunch with you, I think. Yes, my mom gave it to me. Well, you can eat that at the zoo and then in the evening, on the train, we can buy burgers and	Fch PAUSE OF F Fch F PAUSE OF Fch F
Mch F Mch F Mch PAUSE R Mch F Mch F	Where can we buy food for them? At the zoo store. Where's that? Next to the café. Next to the café? OK. I'd like to go and do that. OO'08" Five Can we eat at the zoo? You've got your lunch with you, I think. Yes, my mom gave it to me. Well, you can eat that at the zoo and then in the evening, on the train, we can buy burgers and lemonade.	Fch PAUSE OF F Fch F PAUSE OF Fch
Mch F Mch F Mch PAUSE R Mch F Mch F	 Where can we buy food for them? At the zoo store. Where's that? Next to the café. Next to the café? OK. I'd like to go and do that. OO'08" Five Can we eat at the zoo? You've got your lunch with you, I think. Yes, my mom gave it to me. Well, you can eat that at the zoo and then in the evening, on the train, we can buy burgers and lemonade. Burgers and lemonade. Great! My favourites. 	Fch PAUSE OF F Fch F PAUSE OF Fch F Fch
Mch F Mch F Mch R Mch F Mch F Mch PAUSE	Where can we buy food for them? At the zoo store. Where's that? Next to the café. Next to the café? OK. I'd like to go and do that. OO'08" Five Can we eat at the zoo? You've got your lunch with you, I think. Yes, my mom gave it to me. Well, you can eat that at the zoo and then in the evening, on the train, we can buy burgers and lemonade. Burgers and lemonade. Great! My favourites. OO'08"	Fch PAUSE OF F Fch F PAUSE OF Fch F
Mch F Mch F Mch PAUSE R Mch F Mch F Mch F R	Where can we buy food for them? At the zoo store. Where's that? Next to the café. Next to the café? OK. I'd like to go and do that. OO'08" Five Can we eat at the zoo? You've got your lunch with you, I think. Yes, my mom gave it to me. Well, you can eat that at the zoo and then in the evening, on the train, we can buy burgers and lemonade. Burgers and lemonade. Great! My favourites. OO'08" Now listen to Part 2 again.	Fch PAUSE OU F Fch F PAUSE OU Fch F Fch F
Mch F Mch F Mch PAUSE R Mch F Mch F Mch PAUSE R PAUSE	Where can we buy food for them? At the zoo store. Where's that? Next to the café. Next to the café? OK. I'd like to go and do that. OO'08" Five Can we eat at the zoo? You've got your lunch with you, I think. Yes, my mom gave it to me. Well, you can eat that at the zoo and then in the evening, on the train, we can buy burgers and lemonade. Burgers and lemonade. Great! My favourites. OO'08" Now listen to Part 2 again. OO'03"	Fch F Fch F PAUSE OU Fch F Fch F PAUSE OU
Mch F Mch F Mch PAUSE R Mch F Mch F Mch PAUSE R PAUSE	Where can we buy food for them? At the zoo store. Where's that? Next to the café. Next to the café? OK. I'd like to go and do that. OO'08" Five Can we eat at the zoo? You've got your lunch with you, I think. Yes, my mom gave it to me. Well, you can eat that at the zoo and then in the evening, on the train, we can buy burgers and lemonade. Burgers and lemonade. Great! My favourites. OO'08" Now listen to Part 2 again. OO'03" TPART 2 WITH ONLY OO'05" PAUSES]	Fch PAUSE OU F Fch F PAUSE OU Fch F Fch F
Mch F Mch PAUSE R Mch F Mch F Mch F Mch PAUSE R PAUSE [REPE4	Where can we buy food for them? At the zoo store. Where's that? Next to the café. Next to the café? OK. I'd like to go and do that. OO'08" Five Can we eat at the zoo? You've got your lunch with you, I think. Yes, my mom gave it to me. Well, you can eat that at the zoo and then in the evening, on the train, we can buy burgers and lemonade. Burgers and lemonade. Great! My favourites. OO'08" Now listen to Part 2 again. OO'03" I PART 2 WITH ONLY OO'05" PAUSES] That is the end of Part 2.	Fch F Fch F PAUSE OU Fch F Fch F PAUSE OU
Mch F Mch PAUSE R Mch F Mch F Mch F Mch PAUSE R PAUSE [REPE4	Where can we buy food for them? At the zoo store. Where's that? Next to the café. Next to the café? OK. I'd like to go and do that. OO'08" Five Can we eat at the zoo? You've got your lunch with you, I think. Yes, my mom gave it to me. Well, you can eat that at the zoo and then in the evening, on the train, we can buy burgers and lemonade. Burgers and lemonade. Great! My favourites. OO'08" Now listen to Part 2 again. OO'03" TPART 2 WITH ONLY OO'05" PAUSES]	Fch F Fch F PAUSE OU Fch F Fch F F PAUSE OU F

Mrs Castle is telling Sally about the people in her family and about their different hobbies. Which is each person's favourite hobby?

0'03"

- Hello, Mrs Castle.
- Hello Sally ... Oh I'm tired. I went to see my parents today. They never stop talking! They told me all about their new sailing boat! They love going to different places in it. It's their favourite hobby!

0'03"

Can you see the letter H? Now you listen and write a letter in each box.

0'03"

[REPEAT FROM HERE]

- What does your son like doing, Mrs Castle? He's in my class at school, I think.
- That's right! He loves movies ... but not watching them on TV ... At the cinema. He often goes with his friends. He likes funny films most. Do you?
- Not always ...

0'03"

- I've got a daughter too.
- I didn't know that!
- Well, she's three years older than you. We bought her some new skates for her birthday. She's really good, but she enjoys cooking most of all!
- Wow!

0'03"

- My uncle enjoys being outside more than inside! He catches me a fish for dinner every weekend! That's his favourite hobby. He lives near a river now. He moved there last year.
- Wow!
- Yes. He likes it there. It's easier for him to get to his favourite place really quickly now.

0'03"

- Have you got any brothers or sisters?
- I've got a brother.
- What's his favourite hobby? Walking in the mountains? I know you do that sometimes ...
- No. He loves dancing. He's got lots of great music at home. He goes to classes on Saturday evenings, too!

0'03"

- I've got a cousin, too. I really like him. He makes me laugh. He loves sport.
- Does he?
- Yes. He can swim really well ... on his back or his front. He goes to the pool in Hall Road. Do you go there sometimes?
- Fch Yes, I do.

PAUSE 00'03"

There is one example.

Listen and look.

PAUSE 00'03"

R Now listen to Part 3 again.

PAUSE 00'03"

[REPEAT PART 3]

That is the end of Part 3.

- PAUSE 00'05"
 - Part 4.
 - Look at the pictures.
 - Listen and look.
 - There is one example.

PAUSE 00'03"

R What is the DVD about?

PAUSE 00'03"

- Fch Dad, come and watch this DVD with me.
- M What's it about?
- Fch It's a story about the sea.
- M What sharks and fish and things?
- Fch No, it's about a boy and some dolphins.

PAUSE 00'03"

R Can you see the tick?

Now you listen and tick the box.

PAUSE 00'03"

[REPEAT FROM HERE]

D	One	Who	ic V	licky's	niano	toachor?
R	One.	vv no	IS V	ICKY S	piano	teacher?

PAUSE 00'03"

- Fch Oh, look. There's my piano teacher.
- Mch The man with the moustache?
- Fch Yes. And he's very thin.
- Mch Is he nice?
- Fch Yes. Very.

PAUSE 00'03"

R Two. What clothes does Nick want to wear at school today?

PAUSE 00'03"

- Mch Mum, we can go to school in funny clothes today. You know, like a pirate or something.
- F Great. What do you want to wear, Nick?

Mch I want to wear those clown clothes from my birthday.

- F They're dirty. I know. Get your dad's white coat and you can be a doctor.
- Mch OK. (reluctantly)

PAUSE 00'03"

R Three. Where did Peter find the shell?

PAUSE 00'03"

F This shell's beautiful, Peter. You can find lots of beautiful shells on the beach.

Mch Yeah, and sometimes you find them near waterfalls.

- F That's right.
- Mch Yeah. But I found this one in a different place. In a big forest. Isn't that great?
- F Wow, I am surprised.

PAUSE 00'03"

R Four. What is Daisy doing now?

PAUSE 00'03"

- F Is Daisy getting dressed? We must go.
- M She's eating her breakfast.
- F Oh, that's good.
- M Yes. I woke her up when you were in the bathroom.

PAUSE 00'03"

R Five. What sport did Anna get a cup for?

PAUSE 00'03"

- Fch Mum, Anna got a cup today for sport.
- F Did she? She's very good at skating. Was it for that?
- Fch No it was for table tennis.
- F That's great.
- Fch Yes. And her sister got one for the long jump, too.

PAUSE 00'03"

- R Now listen to Part 4 again.
- **PAUSE 00'03"**

[REPEAT PART 4 BUT WITH NO PAUSE AFTER THE QUESTION; ONLY A PAUSE OF 00'03" AFTER THE DIALOGUE]

That is the end of Part 4.

PAUSE 00'05"

- Part 5.
- Look at the picture.
- Listen and look.

There is one example.

PAUSE 00'03"

- M Can you colour this mountain picture now?
- Fch Yes! Those children went for a swim in the lake, I think.
- M That's right. The girl's got a wet towel in her hand. Colour that please.
- Fch OK.
- M Make it orange.

PAUSE 00'03"

R Can you see the orange towel? This is an example.

Now you listen and colour and write.

PAUSE 00'03"

[REPEAT FROM HERE]

R	One
Μ	Now, I'd like you to colour the rock. Can you see it?
Fch	Yes. It's on the ground.
M please.	That's right. Colour it with your blue pencil,
Fch	OK! I can see a lizard on it!
Μ	Yes! Me too!

PAUSE 00'15"

R Two

- Fch Can I colour a cloud now?
- All right. Colour the cloud that's got the sun behind it.
- Fch Can I colour it pink?
- M Yes. That's a very good idea.
- Fch Great!

PAUSE 00'15"

R	Three		
Fch see it!	I love the panda! The girl looks really surprised to		
Μ	Yes, she does! I'd like you to colour a leaf now.		
Fch	The one in the panda's mouth?		
Μ	No. Colour the one at the top of the picture. It's on the tree. Make it red.		
Fch	OK.		

PAUSE 00'15"

R Four

- Fch Can I do some writing too?
- M Yes. I'd like you to write the word 'Windy'!
- Fch Where? On the kite?
- M Yes please! Kites like that kind of weather!

PAUSE 00'15"

R Five

- M And now, colour the boy's sweater.
- Fch All right. Can I colour it yellow?
- M That's a nice colour but I'd like you to make it brown, please.
- Fch Oh! OK.
- M Thank you! Well done!

PAUSE 00'15"

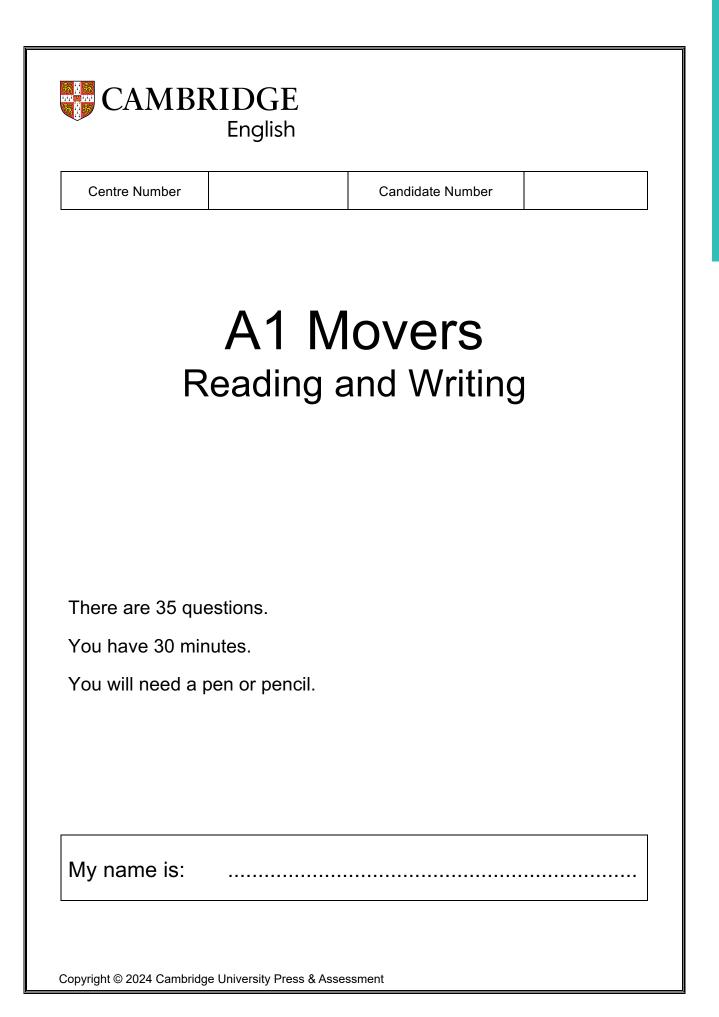
R Now listen to Part 5 again.

PAUSE 00'03"

[REPEAT PART 5 WITH ONLY OO'10" PAUSES]

That is the end of the Movers Listening test.

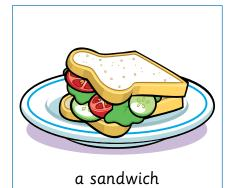
[MUSIC]





Part 1 - 5 questions -

Look and read. Choose the correct words and write them on the lines. There is one example.











Example

The people in this sometimes sing or play	
quitars.	a band

Questions

1	This person helps people who aren't well in hospital.	
2	Some people put milk or lemon in this drink.	
3	There are lots of cars, buses and people in this busy place.	
4	You can put cheese or meat between bread to make this.	
5	This is part of a farm where you often see vegetable plants.	

Part 2

- 6 questions -



Read the text and choose the best answer.

Example

Paul:	What did you do last night, Daisy?	
Daisy:	 A I watched television. B I'm watching television. C I don't watch television. 	

Questions

 Paul: Did you see the film about pirates?
 Daisy: A Yes, so do I. B Yes, it was great.

C Yes, that's him.

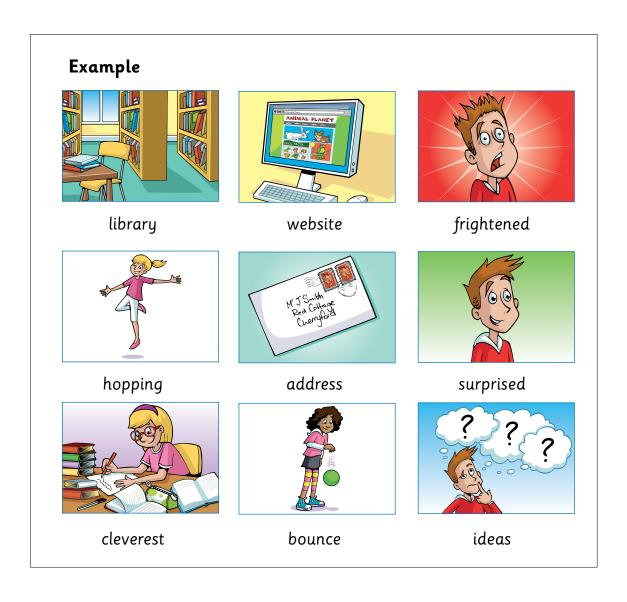
2	Paul:	Which was your favourite pirate in the film?	
	Daisy:	A I liked it best.B She was a pirate.C Ben Bluebeard.	
3	Paul:	Was he the one with long, curly hair?	
	Daisy:	A No, he hasn't.B Yes, that's right.C He's got one.	
4	Paul:	I like films which are funny.	
	Daisy:	A Me too.B It's all right.C Do they?	
5	Paul:	How about going to see 'Treasure Train' at the cinema? That's very funny.	
	Daisy:	A It's nice.B What a good idea!C Fine, thank you.	
6	Paul:	Let's ask Fred to go with us.	
	Daisy:	A OK, we can phone him.B OK, that's Fred's.C OK, he can ask us.	

Part 3 - 6 guestions -

Read the story. Choose a word from the box. Write the correct word next to numbers 1–5. There is one example.

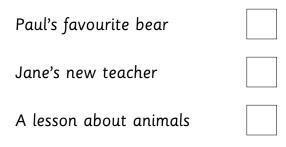
Jane loves reading about different animals in her school <u>library</u>. Last Friday, Jane's teacher told the class to find pictures of animals. 'Look on the (**1**) I told you about yesterday,' she said. 'Work with a friend. Choose a really strong animal but talk about your different (**2**) first.'

Jane worked with Paul. 'Bears are great,' Paul said. 'Let's find a picture of a bear in a river. They're really good at catching fish! Or a lion? People are (3) of those. Let's find a picture of a lion with its mouth open! I like seeing its big teeth.'



(6) Now choose the best name for the story.

Tick one box.



Part 4

– 5 questions –

Read the text. Choose the right words and write them on the lines.

	Dolphins	
Example	Dolphins are partof the whale family. They	
1	are smaller most whales and they have	
	small teeth.	
	Dolphins are very clever animals. They learn things very	
2	and a dolphin can make noises to 'talk'	
	to another dolphin.	
	Dolphins live with their families. They like to play in the water and	
3	to jump of the water and back in again.	
4	A lot of people	
	dolphins like to be near people. They come very near to boats and	
5	sometimes they with the boats for days.	

Example	in	of	by
1	then	that	than
2	quick	quickly	quickest
3	out	from	up
4	which	what	who
5	swam	swim	swimming

Part 5

- 7 questions -

Look at the pictures and read the story. Write some words to complete the sentences about the story. You can use 1, 2 or 3 words.

Daisy at the farm



Daisy's family lived in a flat in the city, but every weekend they drove to the countryside to see Daisy's grandparents. They lived on a farm.

In the car, last Saturday, the family talked about the farm.

'It's so quiet there!' Daisy's mum said.

'I like working outside!' her father said.

'I love helping Grandpa with all the animals,' Daisy said. 'Look! Here we are!'

Examples

Daisy's home was in the city .

Daisy's family went to the <u>countryside</u> by car every weekend.

Questions

- 1 Daisy's mother liked the farm because it was aplace.
- 2 Daisy enjoyed working with on the farm.



They were surprised when they saw six noisy trucks on the farm. And when they got out of the car, it started to rain. It was cold, too.

'Oh dear!' Daisy's mum said. 'It's very noisy here today.'

'And I can't work outside in this rain,' Daisy's father said.

'Well, you two can sit and have tea with Grandma,' said Daisy. 'But I have to help Grandpa with the cows and sheep!'

- 3 There were some outside the house when they drove into the farm.
- 4 Daisy's dad didn't want to in the wet weather.
- 5 Daisy told to go and have tea with her grandmother.




Daisy worked all afternoon in the cold, wet weather. She gave the cows their dry grass, washed some sheep and carried vegetables.

After dinner, Daisy was tired but happy. 'The best farmer in your family isn't your dad or your mum. It's you, Daisy!' her grandfather said.

'That's good because I want to be a farmer like you one day, Grandpa,' Daisy answered!

- 6 Daisy was after all her work outside.
- 7 Grandfather said Daisy was the in her family!

Blank page



Please turn over for Part 6



Look and read and write.



Examples

The dog is playing in some

What's the mother wearing?

water a purple shirt

Complete the sentences.

Now write two sentences about the picture.

5	······································	
6	······································	

A1 Movers Reading and Writing

Marking key

()	=	Acceptable extra words are placed in brackets
/	=	A single slash is placed between acceptable alternative words within an answer

Part 1 5 marks

- 1 a nurse
- 2 tea
- 3 a city
- 4 a sandwich
- 5 a field

Part 2 6 marks

- 1 B
- 2 C
- 3 B
- **4** A
- 5 B
- 6 A

Part 3 6 marks

- 1 website
- 2 ideas
- 3 frightened
- 4 hopping
- 5 cleverest
- 6 A lesson about animals

Part 4 5 marks

- 1 than
- 2 quickly
- 3 out
- 4 who
- 5 swim

Part 5 7 marks

- 1 quiet
- 2 (all) (the) animals
- 3 (noisy) trucks
- 4 work (outside)
- 5 her parents/her mum and dad/her mother and father
- 6 tired (and/but happy)/happy (and/but tired)
- 7 best farmer

Part 6 10 marks

Possible answers which would receive full marks

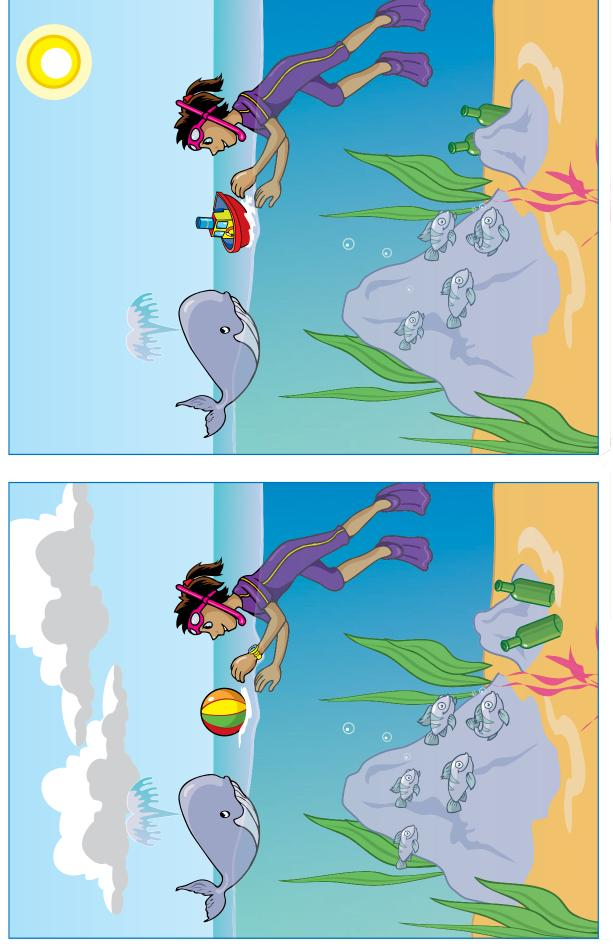
- 1 trousers / jeans
- 2 black and white / white and black
- 3 She is carrying some drinks. / She is taking some drinks (to the children).
- 4 The flowers are next to the door. / The flowers are under the tree.
- 5 The brown dog is playing in the water. / A boy and a girl are jumping.
- 6 There is a red car in front of the house. / There is a table and chair in the garden.

A1 Movers Speaking

Summary of procedures


The usher introduces the child to the examiner. The examiner asks the child 'What's your name?' and 'How old are you?'

- 1. The examiner asks the child to describe several differences between the two Find the Differences pictures, e.g. 'Here it's a cloudy day, but here it's a sunny day.'
- 2. The examiner tells the child the name of the story and describes the first picture, e.g. 'These pictures show a story. It's called, "Fred loves food". Look at the pictures first. (Pause) Fred's at home with his family. They're in the kitchen and Mum's giving him his dinner.' The examiner then asks the child to continue the story. The title of the story and the name of the main character(s) are shown with the pictures in the candidate booklet.
- 3. The examiner demonstrates how to do this task with the first set of four odd-one-out pictures and then asks the child to choose one picture in the other three sets and say which is different and why. For example, 'You don't eat a book. You read it.'
- 4. The examiner asks questions about a topic, e.g. 'Let's now talk about parties. What do you eat at parties?'



A1 MOVERS SPEAKING. Find the Differences

TEST ONE





A1 MOVERS SPEAKING. Picture Story




Fred

0

9) 0

Fred loves food





A1 MOVERS SPEAKING. Odd-one-out